

Country fact sheet: Russian Federation (RU)

Last refresh date: 5/12/18

### H2020 Key facts and figures (2014-2020)

Number of RU researchers funded by MSCA: 275

EU budget awarded to RU organisations (EUR million): N/A

Number of RU organisations in MSCA: 28

In detail, the number of the organisation participations and the budget awarded to them, as well as the number of researcher mobilities involving these organisations:

Action	Number Participation organisati	s of RU	EU contribution (in EUR million) to RU organisations	Number Of Projects	RU researchers involved	Researchers going to RU organisations
COFUND	4	(4)	N/A	2	40	0
IF	1	(1)	N/A	1	66	1
ITN	11	(11)	N/A	9	108	0
RISE	28	(28)	N/A	20	61	43
Total:	44	(44)**	N/A	32	275	44

<sup>\*</sup> Number of Participations is the number of participations by organisations i.e. the total number of times that organisations in this country have participated in each action.

#### Ranking (among OCEF):

Success\_Rate rate of RU applicants\* : 23,04 % OCEF average: 19,52 %

Place	Ranking	RU		OCEF
7	No of applicants	212	2,16 %	9 837
	EU contribution share (EUR million)	N/A		0,78
7	No of Participations of RU organisations	44	2,67 %	1 651

<sup>\*</sup> Success rate is determined by dividing the number of successful organisation participations to the number of eligible applying organisations.

<sup>\*\*</sup>In brackets - partner organisations (included in the total number).

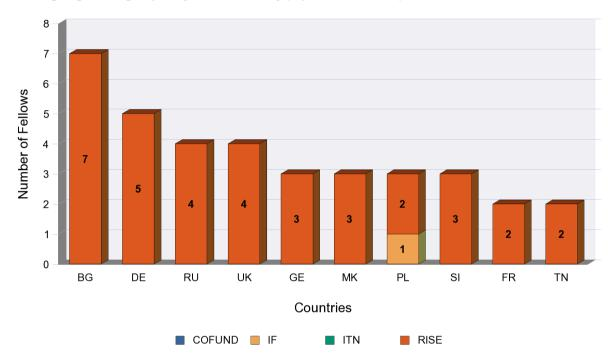


Country fact sheet: Russian Federation (RU)

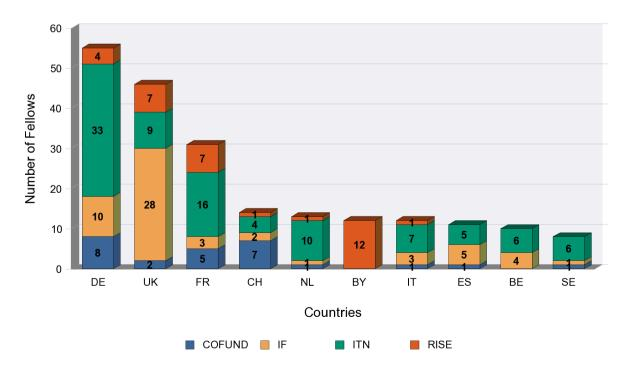
Last refresh date: 5/12/18

### Mobility patterns: fellowships

Fellows going to RU, grouped by their nationality (top 10 nationalities)



RU fellows (nationals) grouped by country of destination (top 10 countries)



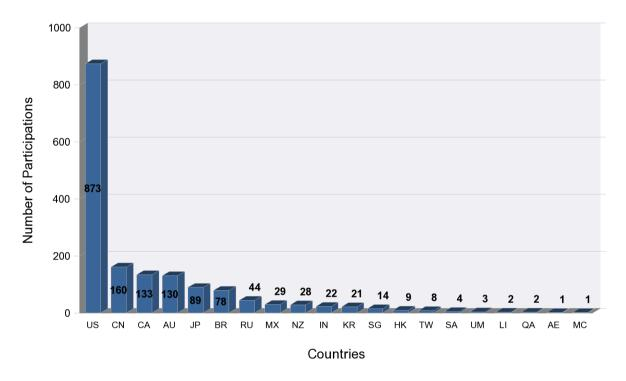
Page 2 of 7



Country fact sheet: Russian Federation (RU)

Last refresh date: 5/12/18

### Number of participations of OCEF organisations

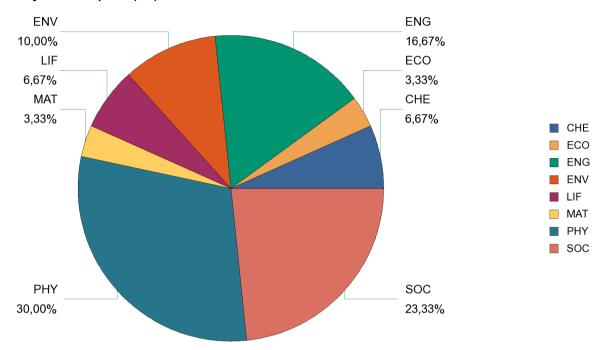




Country fact sheet: Russian Federation (RU)

Last refresh date: 5/12/18

### Project distribution by scientific panel (RU)



#### Gender of RU researchers involved in MSCA actions

Scientific Panel	Female	Male
Total (OCEF)	36 %	64 %
Total (RU)	46 %	54 %
СНЕ	54 %	46 %
COFUND - DP	72 %	28 %
COFUND - FP	36 %	64 %
ECO	50 %	50 %
ENG	36 %	64 %
ENV	40 %	60 %
LIF	55 %	45 %
MAT	25 %	75 %
PHY	29 %	71 %
soc	77 %	23 %



Country fact sheet: Russian Federation (RU)

Last refresh date: 5/12/18

#### Top collaborative links with RU\*

Country	Number of Collaborations
UK - United Kingdom	73
DE - Germany	48
IT - Italy	39
FR - France	34
SE - Sweden	20

<sup>\*</sup> A collaborative link is assumed to exist between each pair of participants in each contract. The number of collaborative links created by a project is calculated in the following way: When there are m participants from one country and p from another country in a project, the number of collaborative links created between the two countries as a result of the project is assumed to be m\*p.

#### Participating RU organisations by type of organisation

	Total	% Total	% Average OCEF
Academic	36	81,82 %	83,40 %
Non-Academic	8	18,18 %	16,60 %
Private for Profit	8	18,18 %	12,36 %
• SMEs			0,55 %

#### Top RU participating organisations in terms of number of participations

Name	Number of participations
SAINT PETERSBURG NATIONAL RESEARCH UNIVERSITY OF INFORMATION TECHNOLOGIES, MECHANICS AND OPTICS	6
NOVOSIBIRSK STATE UNIVERSITY	4
M.V. LOMONOSOV MOSCOW STATE UNIVERSITY	3
FEDERAL STATE AUTONOMOUS EDUCATIONAL INSTITUTION FOR HIGHER EDUCATION NATIONAL RESEARCH UNIVERSITY HIGHER SCHOOL OF ECONOMICS	2
SAINT PETERSBURG STATE UNIVERSITY	2



Country fact sheet: Russian Federation (RU)

Last refresh date: 5/12/18

### Top RU private for profit entities participations

Name	Number of participations
Yandex	2
IOFFE PHYSICO-TECHNICAL INSTITUTE	1
PARSEQ LAB CO LTD	1
DELSI 000	1
V.N. Sukachev Institute of Forest	1

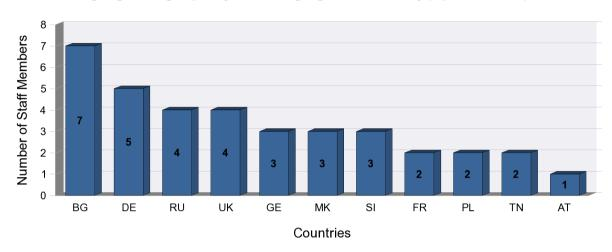


Country fact sheet: Russian Federation (RU)

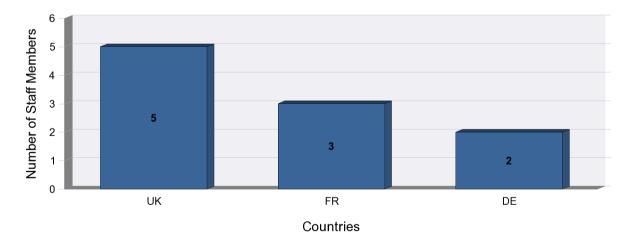
Last refresh date: 5/12/18

### Research and Innovation Staff Exchange (RISE) mobility pattern

Staff members going to RU, grouped by the sending organisation country (top 10 countries)



Staff members sent by RU, grouped by the host organisation country (top 10 countries)



# List of the OCEF group country codes and their respective name

Country Code	Country Name
AD	Andorra
AE	United Arab Emirates
AG	Antigua and Barbuda
AQ	Antarctica
AU	Australia
AX	Åland islands
ВВ	Barbados
вн	Bahrain
BN	Brunei Darussalam
BR	Brazil
BS	Bahamas
BV	Bouvet Island
CA	Canada
СС	Cocos Islands (or Keeling Islands)
СК	Cook Islands
CN	China (People's Republic of)
СР	Clipperton
СХ	Christmas Island
EH	Western Sahara
GG	Guernsey
GQ	Equatorial Guinea
GU	Guam
НК	Hong Kong
НМ	Heard Island and McDonald Islands
IM	Isle of Man
IN	India
JE	Jersey
JP	Japan
KR	Korea (Republic of)
KW	Kuwait
LI	Liechtenstein
MC	Monaco
MF	Saint Martin (french part)

Country Code	Country Name
MO	Масао
MP	Northern Mariana Islands
MX	Mexico
NF	Norfolk Island
NR	Nauru
NU	Niue
NZ	New Zealand
ОМ	Oman
PR	Puerto Rico
QA	Qatar
RU	Russian Federation
SA	Saudi Arabia
SG	Singapore
SJ	Svalbard and Jan Mayen
SM	San Marino
TK	Tokelau
TT	Trinidad and Tobago
TW	Taiwan
UM	United States Minor outlying islands
US	United States
VA	Holy See
VI	Virgin Islands (US)
YT	Mayotte